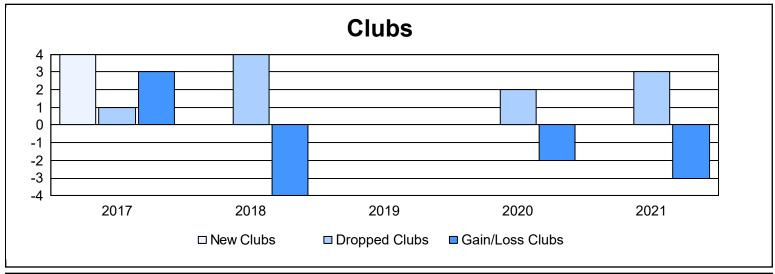
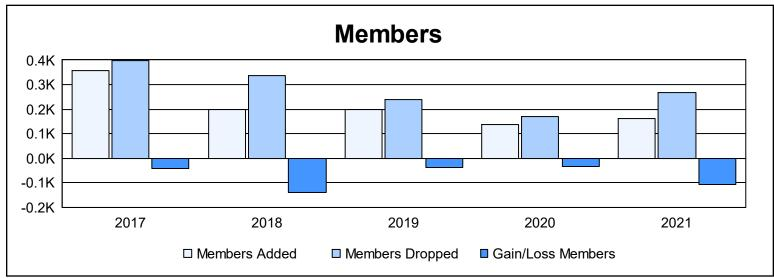
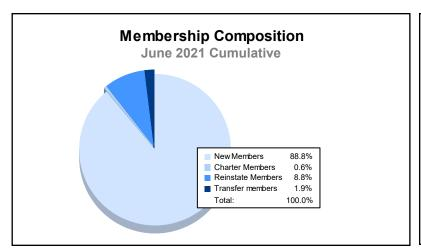
District 49 A

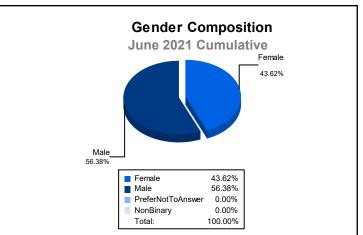
As of June 2021 Cumulative

Year	New Clubs	Dropped Clubs	Gain/ Loss Clubs	New Members	Charter Members	Reinstate Members	Transfer Members	Total Member Added	Total Members Dropped	Gain/ Loss Members
2016-2017	4	1	3	207	93	35	21	356	398	-42
2017-2018	0	4	-4	176	2	13	8	199	337	-138
2018-2019	0	0	0	176	7	15	1	199	237	-38
2019-2020	0	2	-2	125	0	4	9	138	170	-32
2020-2021	0	3	-3	142	1	14	3	160	268	-108
Average	1	2	-1	165	21	16	8	210	282	-72









MBR0065 Page 2 of 2 8/17/2021 9:40:53AM